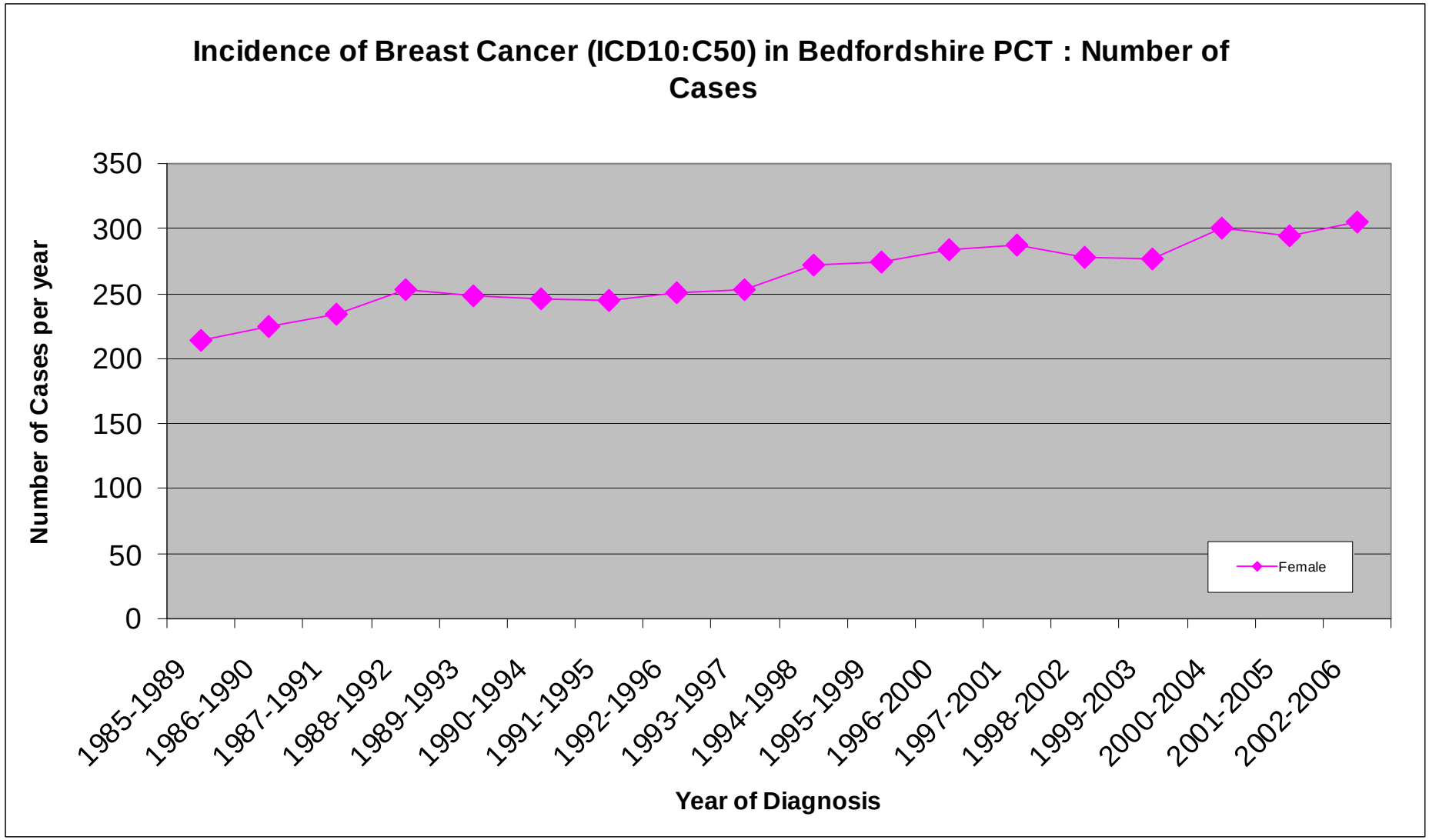
Incidence of Breast Cancer (ICD10:C50) in Bedfordshire PCT : Number of Cases
Number of Cases per year
350
300
250
200
150
100
50
0
1985-1989
1986-1990
1987-1991
1988-1992
1989-1993
1990-1994
1991-1995
1992-1996
1993-1997
1994-1998
1995-1999
1996-2000
1997-2001
1998-2002
1999-2003
2000-2004
2001-2005
2002-2006
Year of Diagnosis
Female

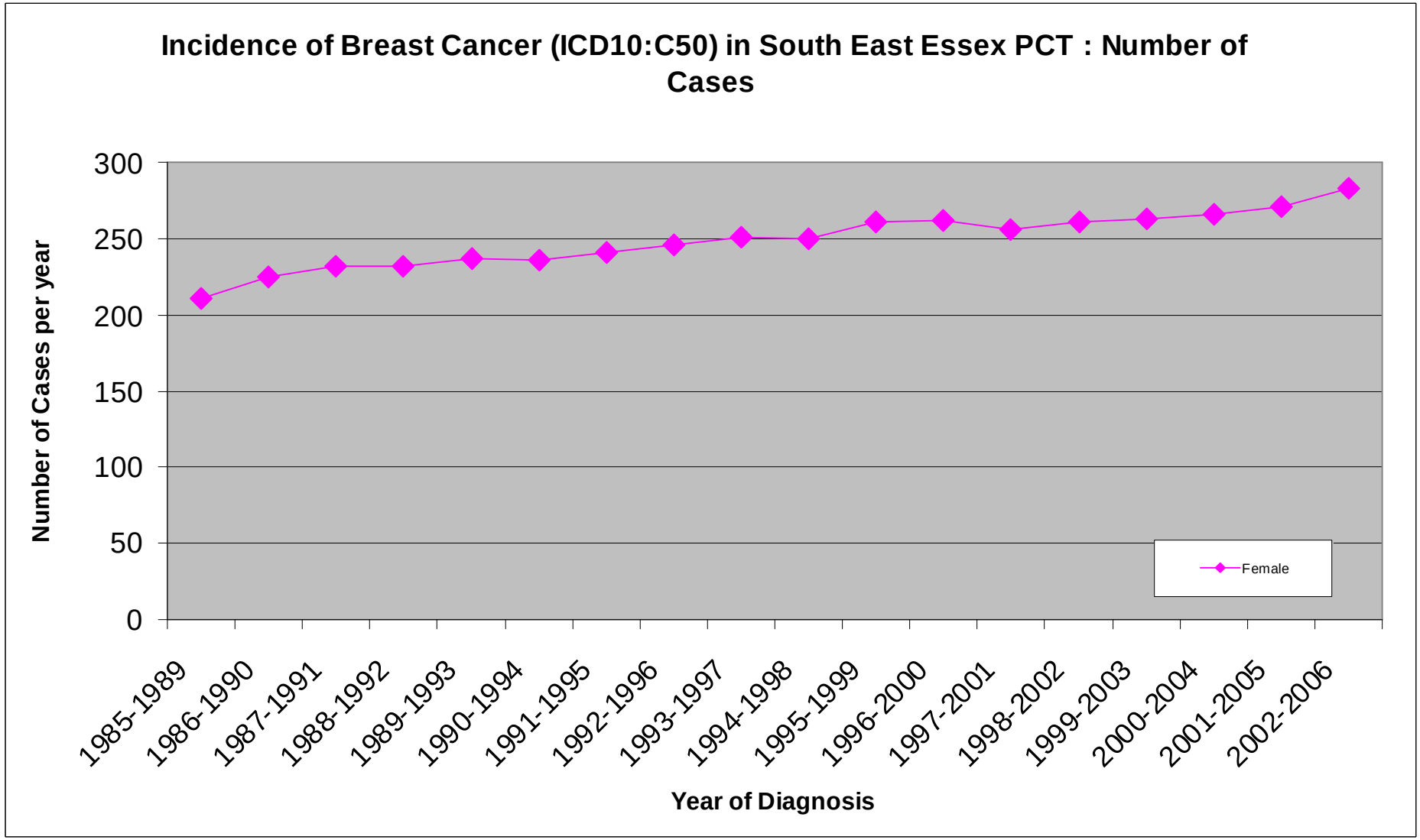
Incidence of Breast Cancer (ICD10:C50) in South East Essex PCT : Number of Cases
Number of Cases per year
300
250
200
150
100
50
0
Female
1985-1989
1986-1990
1987-1991
1988-1992
1989-1993
1990-1994
1991-1995
1992-1996
1993-1997
1994-1998
1995-1999
1996-2000
1997-2001
1998-2002
1999-2003
2000-2004
2001-2005
2002-2006
Year of Diagnosis

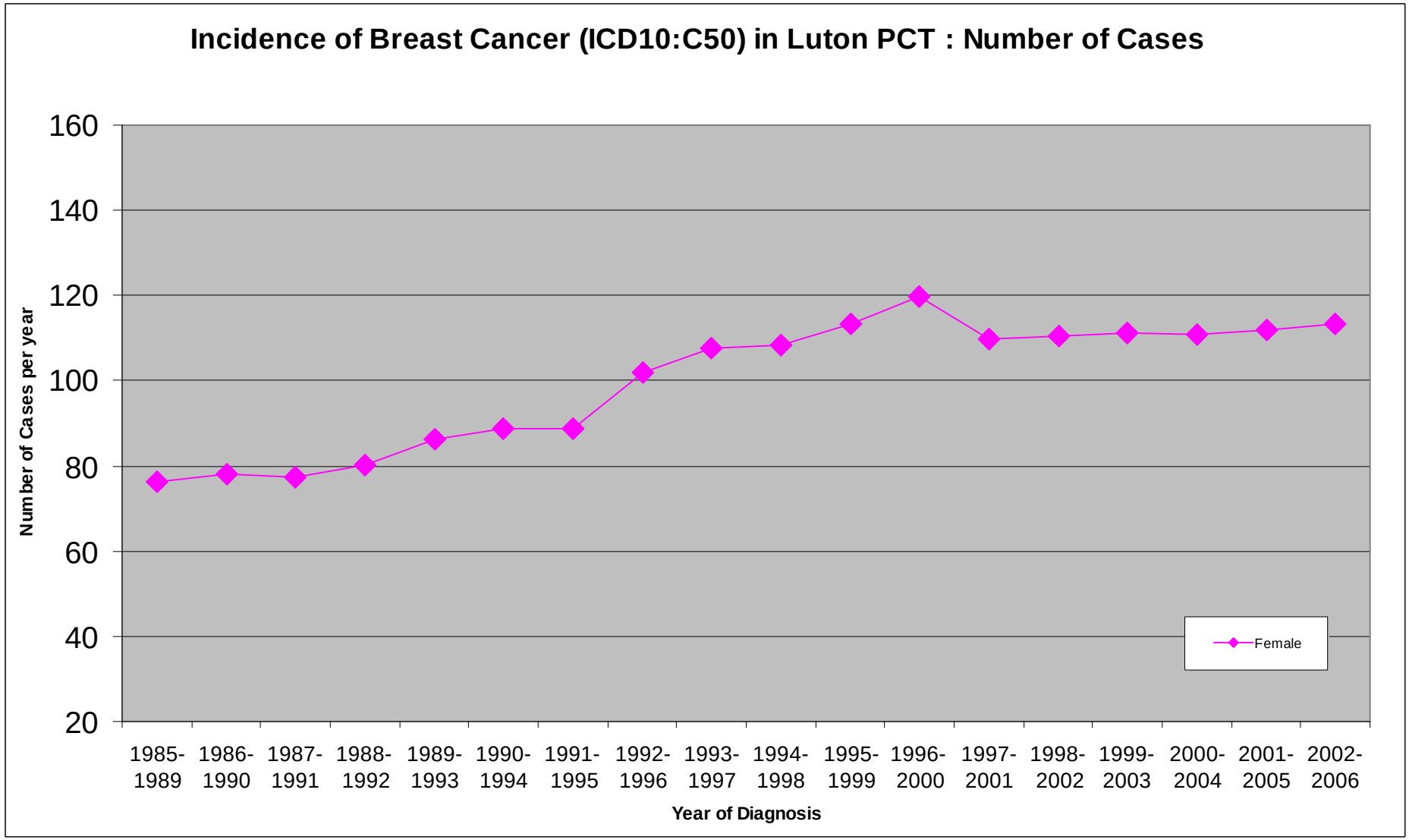
Incidence of Breast Cancer (ICD10:C50) in Luton PCT : Number of Cases
Number of Cases per year
160
140
120
100
80
60
40
20
1985-1989
1986-1990
1987-1991
1988-1992
1989-1993
1990-1994
1991-1995
1992-1996
1993-1997
1994-1998
1995-1999
1996-2000
1997-2001
1998-2002
1999-2003
2000-2004
2001-2005
2002-2006
Year of Diagnosis
Female

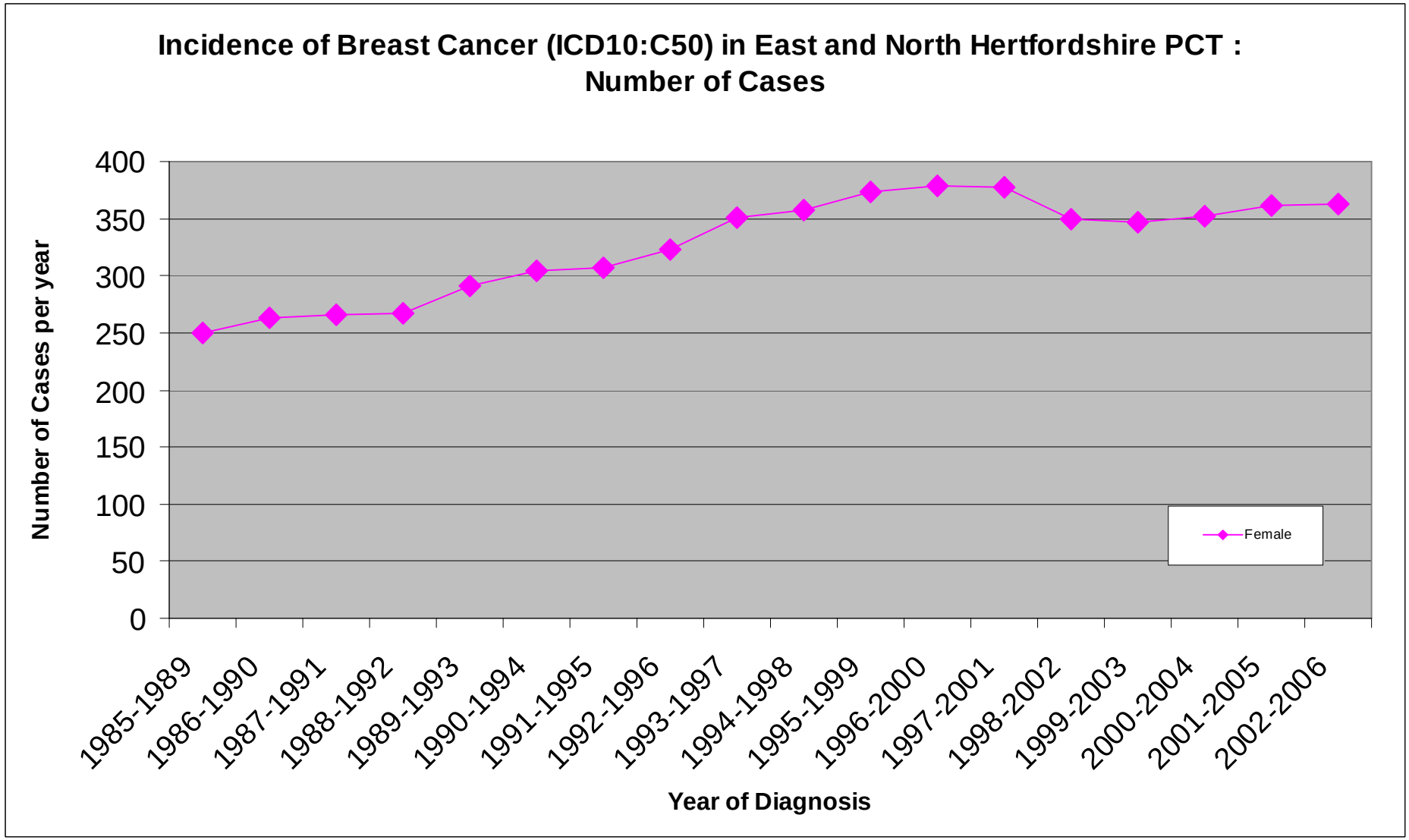
Incidence of Breast Cancer (ICD10:C50) in East and North Hertfordshire PCT :
Number of Cases
Number of Cases per year
400
350
300
250
200
150
100
50
0
Female
1985-1989
1986-1990
1987-1991
1988-1992
1989-1993
1990-1994
1991-1995
1992-1996
1993-1997
1994-1998
1995-1999
1996-2000
1997-2001
1998-2002
1999-2003
2000-2004
2001-2005
2002-2006
Year of Diagnosis

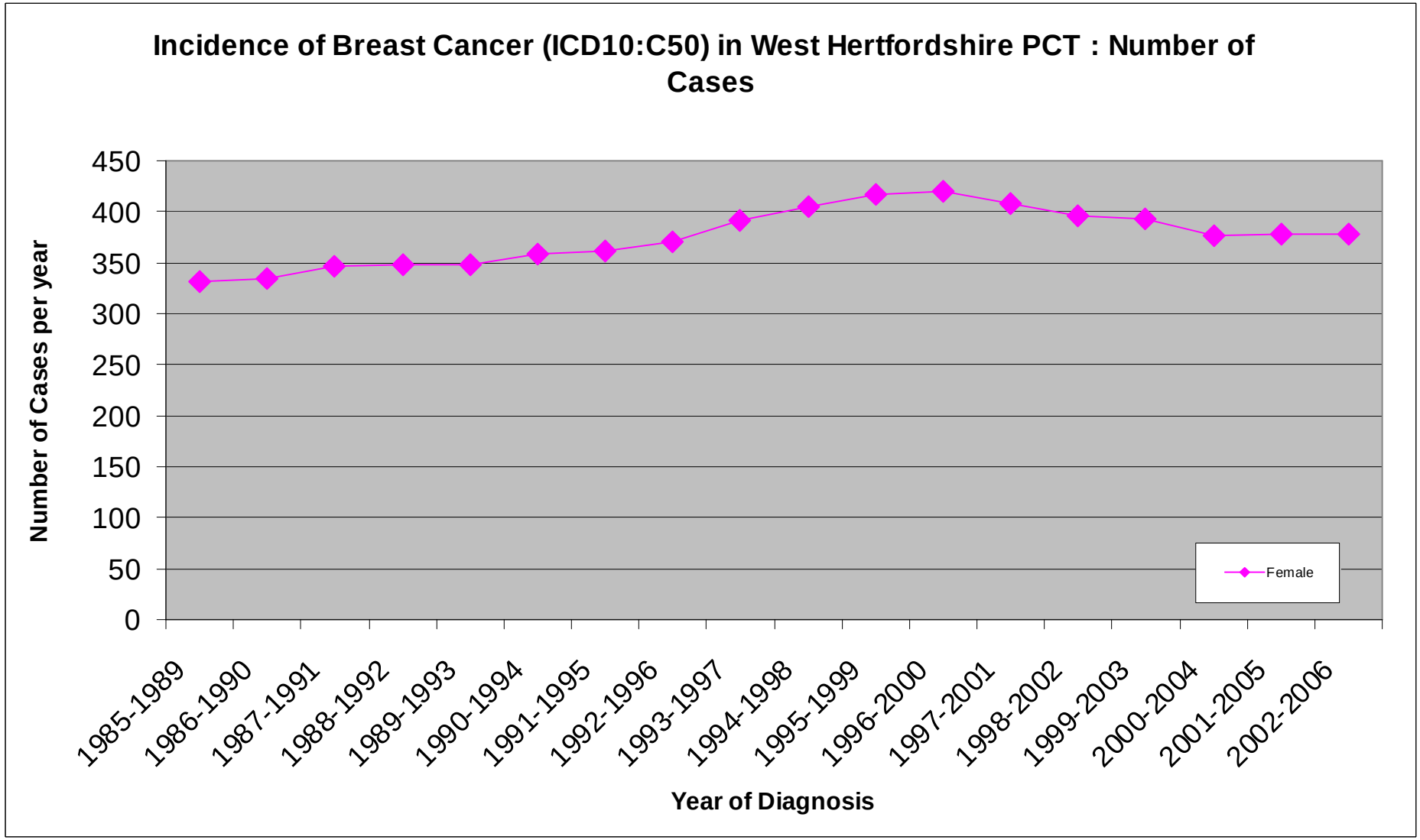
Incidence of Breast Cancer (ICD10:C50) in West Hertfordshire PCT : Number of Cases
Number of Cases per year
450
400
350
300
250
200
150
100
50
0
1985-1989
1986-1990
1987-1991
1988-1992
1989-1993
1990-1994
1991-1995
1992-1996
1993-1997
1994-1998
1995-1999
1996-2000
1997-2001
1998-2002
1999-2003
2000-2004
2001-2005
2002-2006
Year of Diagnosis
Female

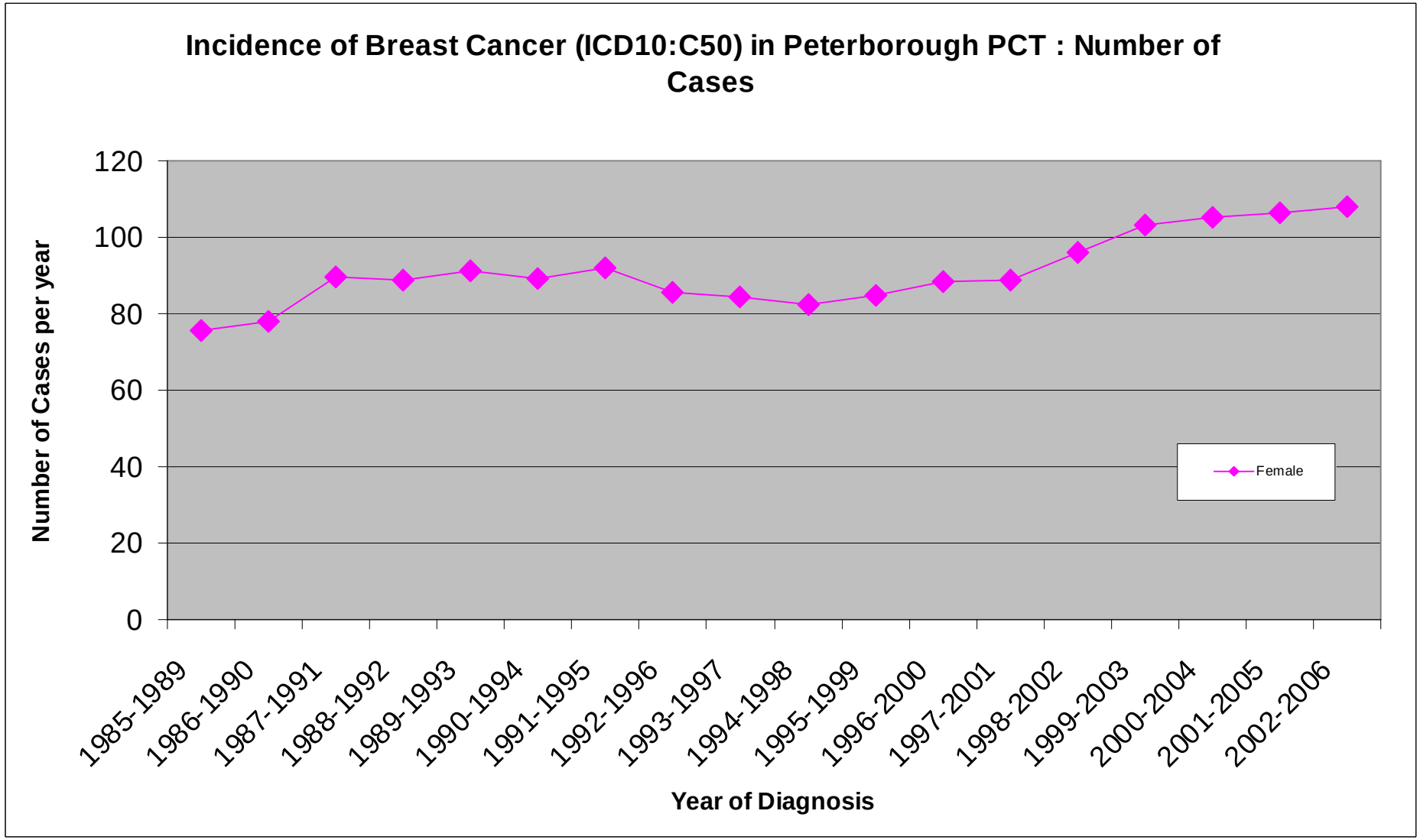
Incidence of Breast Cancer (ICD10:C50) in Peterborough PCT : Number of Cases
Number of Cases per year
120
100
80
60
40
20
0
Female
1985-1989
1986-1990
1987-1991
1988-1992
1989-1993
1990-1994
1991-1995
1992-1996
1993-1997
1994-1998
1995-1999
1996-2000
1997-2001
1998-2002
1999-2003
2000-2004
2001-2005
2002-2006
Year of Diagnosis

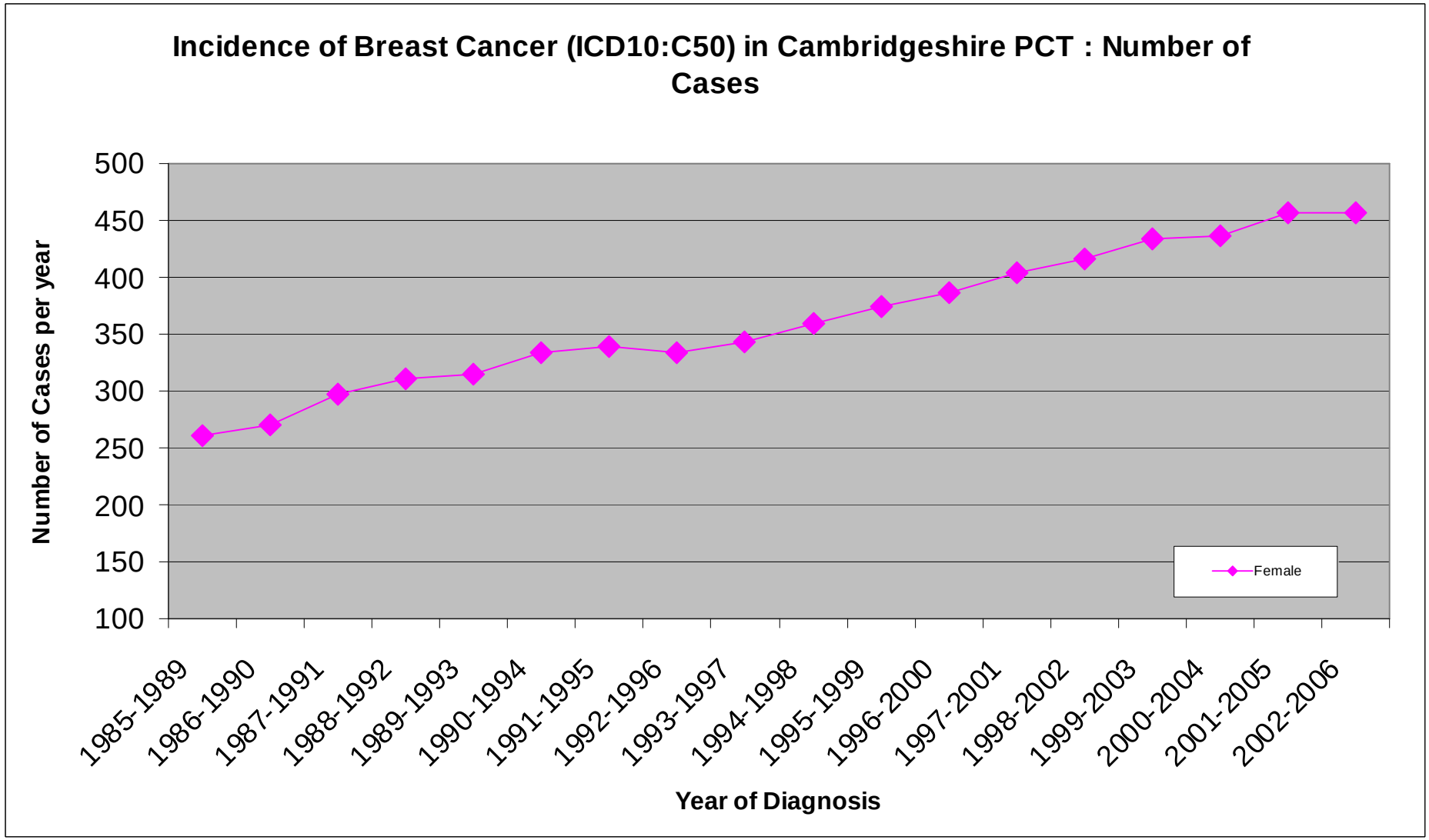
Incidence of Breast Cancer (ICD10:C50) in Cambridgeshire PCT : Number of Cases
Number of Cases per year
500
450
400
350
300
250
200
150
100
Female
1985-1989
1986-1990
1987-1991
1988-1992
1989-1993
1990-1994
1991-1995
1992-1996
1993-1997
1994-1998
1995-1999
1996-2000
1997-2001
1998-2002
1999-2003
2000-2004
2001-2005
2002-2006
Year of Diagnosis

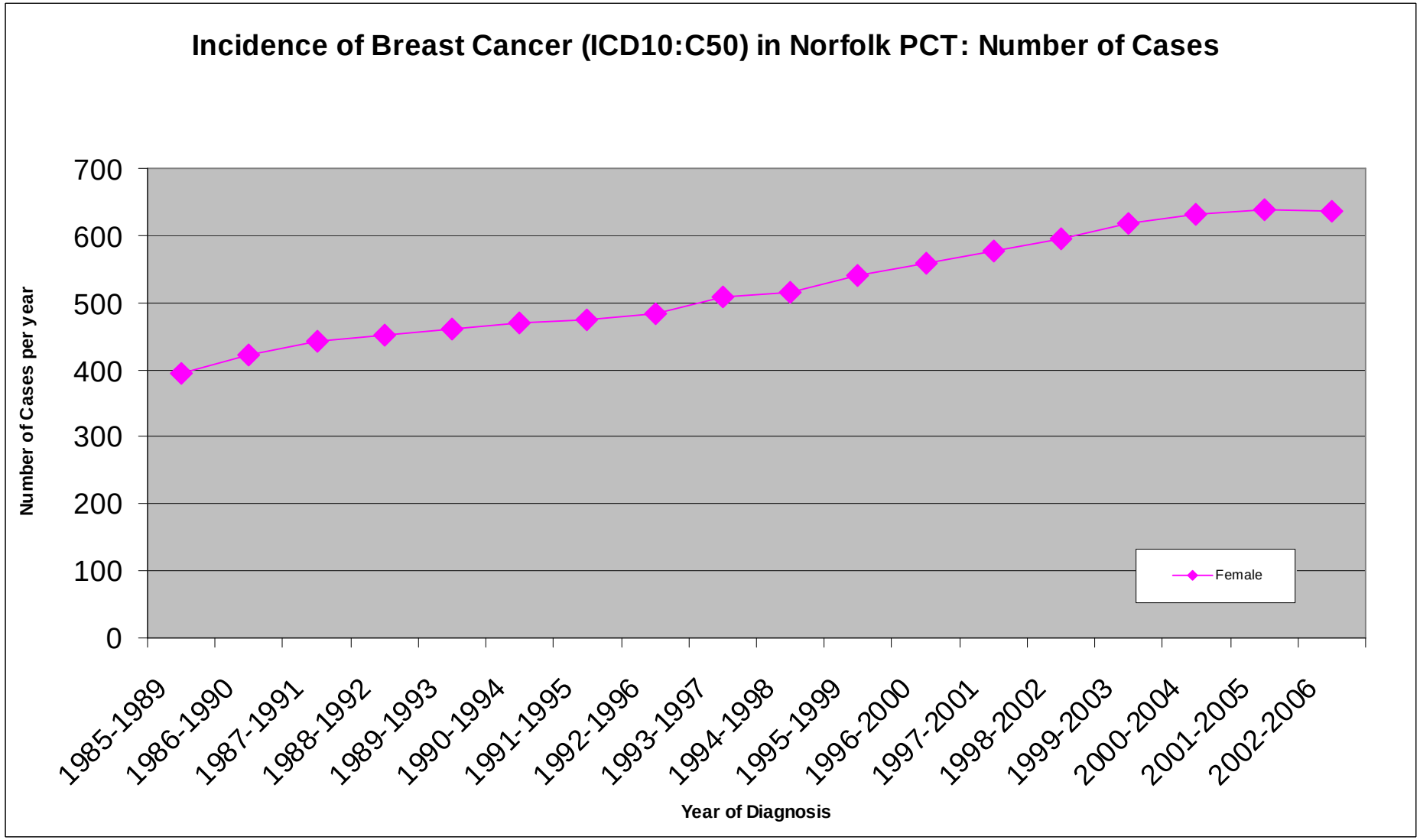
Incidence of Breast Cancer (ICD10:C50) in Norfolk PCT: Number of Cases
Number of Cases per year
700
600
500
400
300
200
100
0
1985-1989
1986-1990
1987-1991
1988-1992
1989-1993
1990-1994
1991-1995
1992-1996
1993-1997
1994-1998
1995-1999
1996-2000
1997-2001
1998-2002
1999-2003
2000-2004
2001-2005
2002-2006
Year of Diagnosis
Female

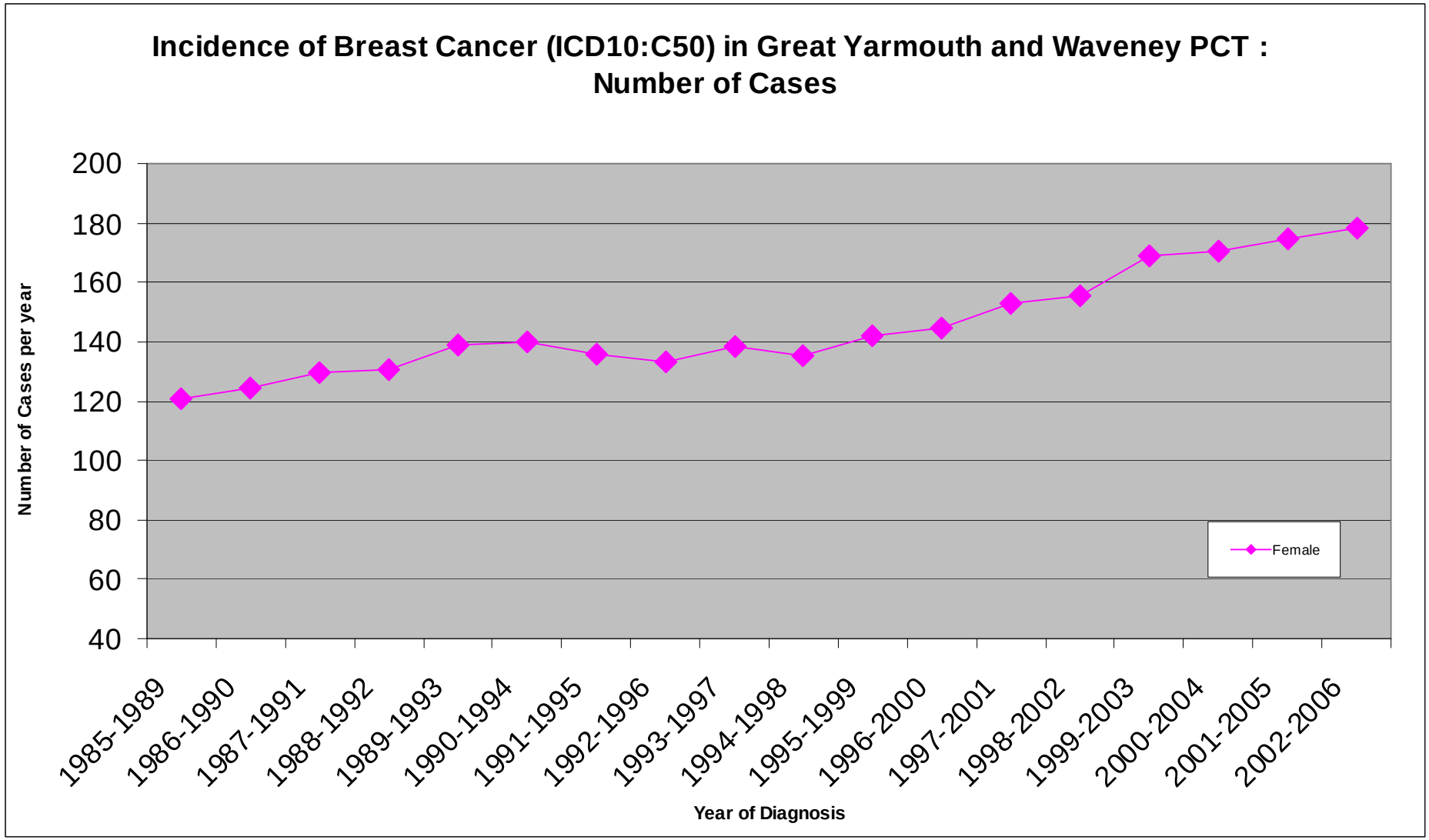
Incidence of Breast Cancer (ICD10:C50) in Great Yarmouth and Waveney PCT :
Number of Cases
Number of Cases per year
200
180
160
140
120
100
80
60
40
1985-1989
1986-1990
1987-1991
1988-1992
1989-1993
1990-1994
1991-1995
1992-1996
1993-1997
1994-1998
1995-1999
1996-2000
1997-2001
1998-2002
1999-2003
2000-2004
2001-2005
2002-2006
Year of Diagnosis
Female

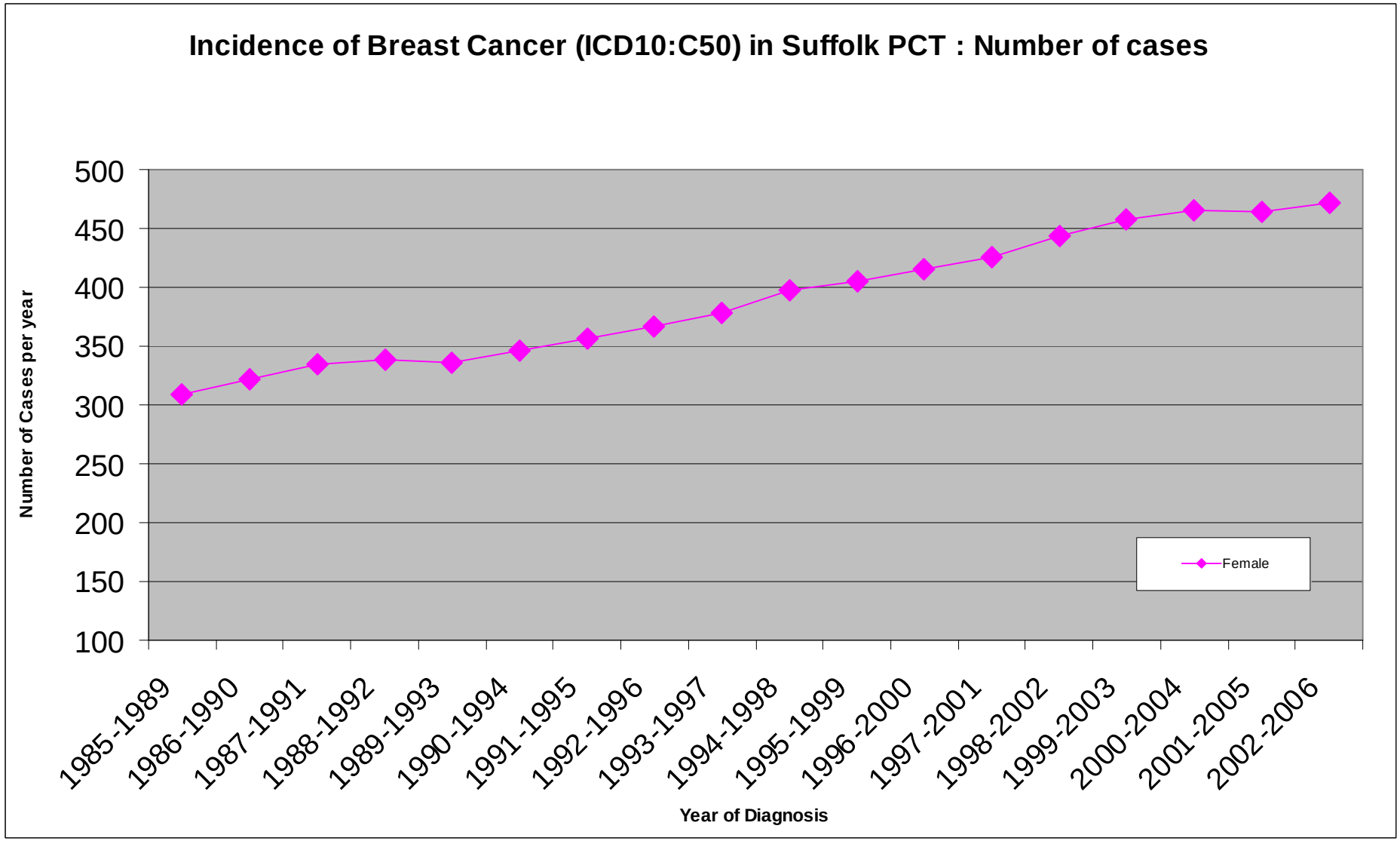
Incidence of Breast Cancer (ICD10:C50) in Suffolk PCT : Number of cases
Number of Cases per year
500
450
400
350
300
250
200
150
100
1985-1989
1986-1990
1987-1991
1988-1992
1989-1993
1990-1994
1991-1995
1992-1996
1993-1997
1994-1998
1995-1999
1996-2000
1997-2001
1998-2002
1999-2003
2000-2004
2001-2005
2002-2006
Year of Diagnosis
Female

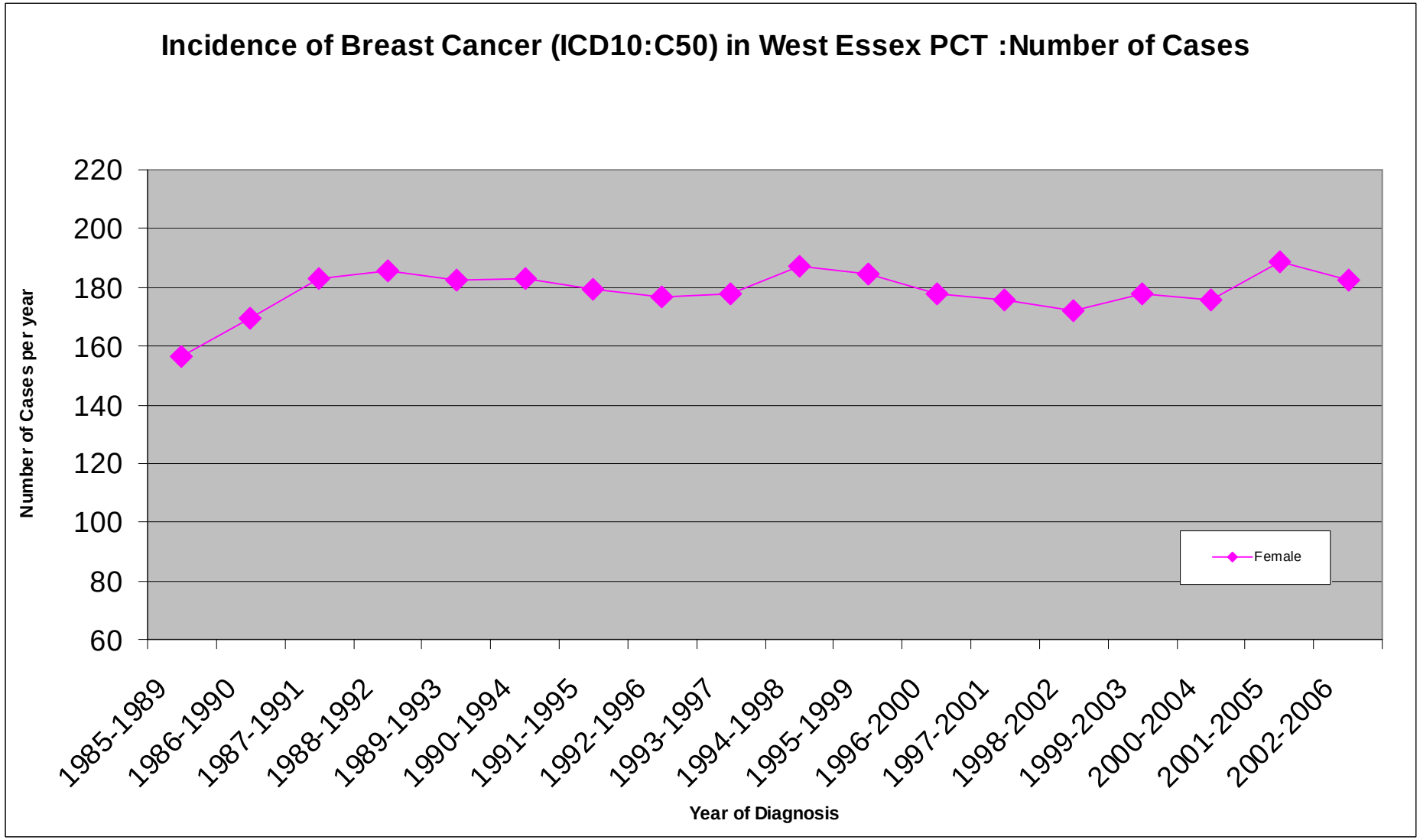
Incidence of Breast Cancer (ICD10:C50) in West Essex PCT :Number of Cases
Number of Cases per year
220
200
180
160
140
120
100
80
60
Female
1985-1989
1986-1990
1987-1991
1988-1992
1989-1993
1990-1994
1991-1995
1992-1996
1993-1997
1994-1998
1995-1999
1996-2000
1997-2001
1998-2002
1999-2003
2000-2004
2001-2005
2002-2006
Year of Diagnosis

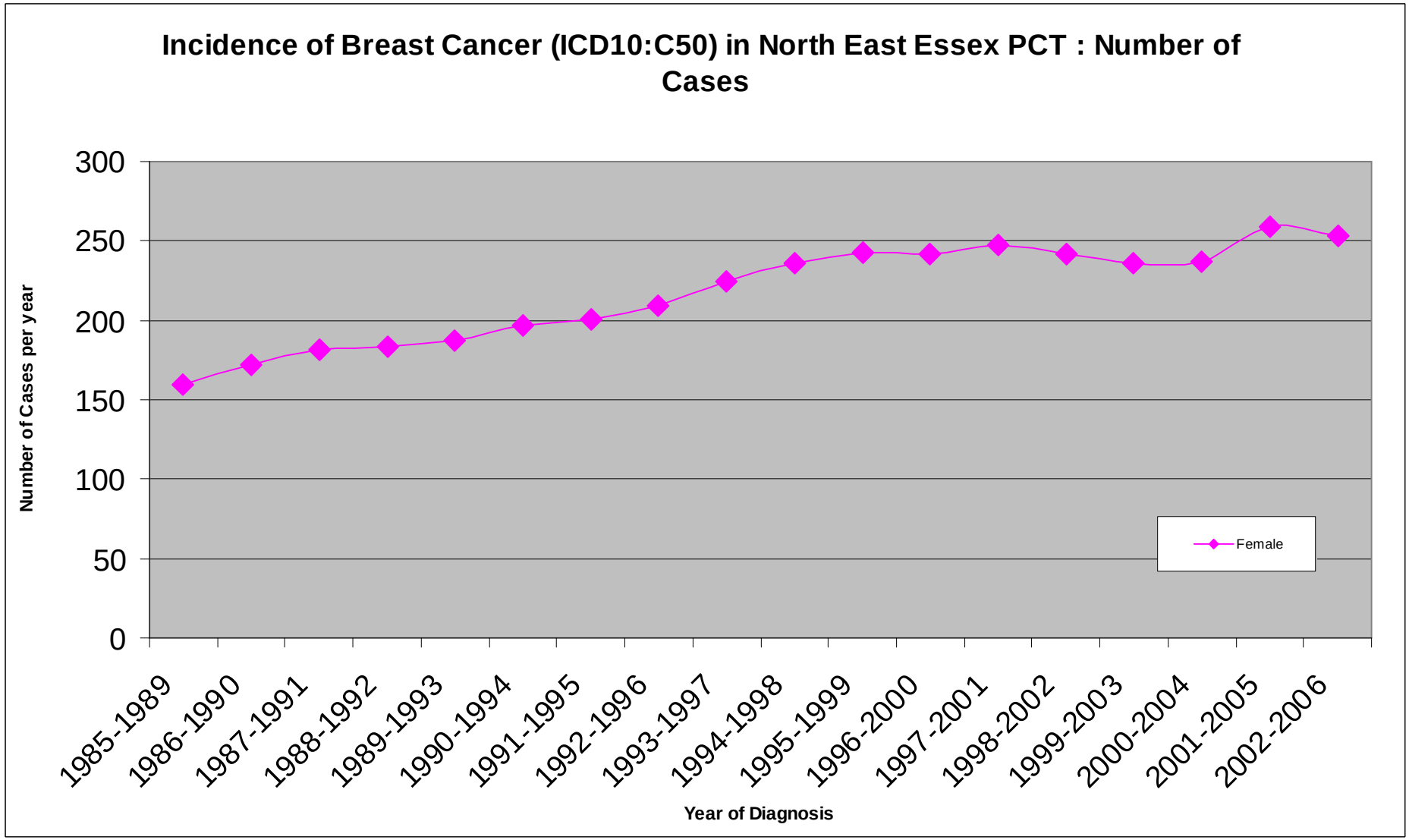
Incidence of Breast Cancer (ICD10:C50) in North East Essex PCT : Number of Cases
Number of Cases per year
300
250
200
150
100
50
0
1985-1989
1986-1990
1987-1991
1988-1992
1989-1993
1990-1994
1991-1995
1992-1996
1993-1997
1994-1998
1995-1999
1996-2000
1997-2001
1998-2002
1999-2003
2000-2004
2001-2005
2002-2006
Year of Diagnosis
Female

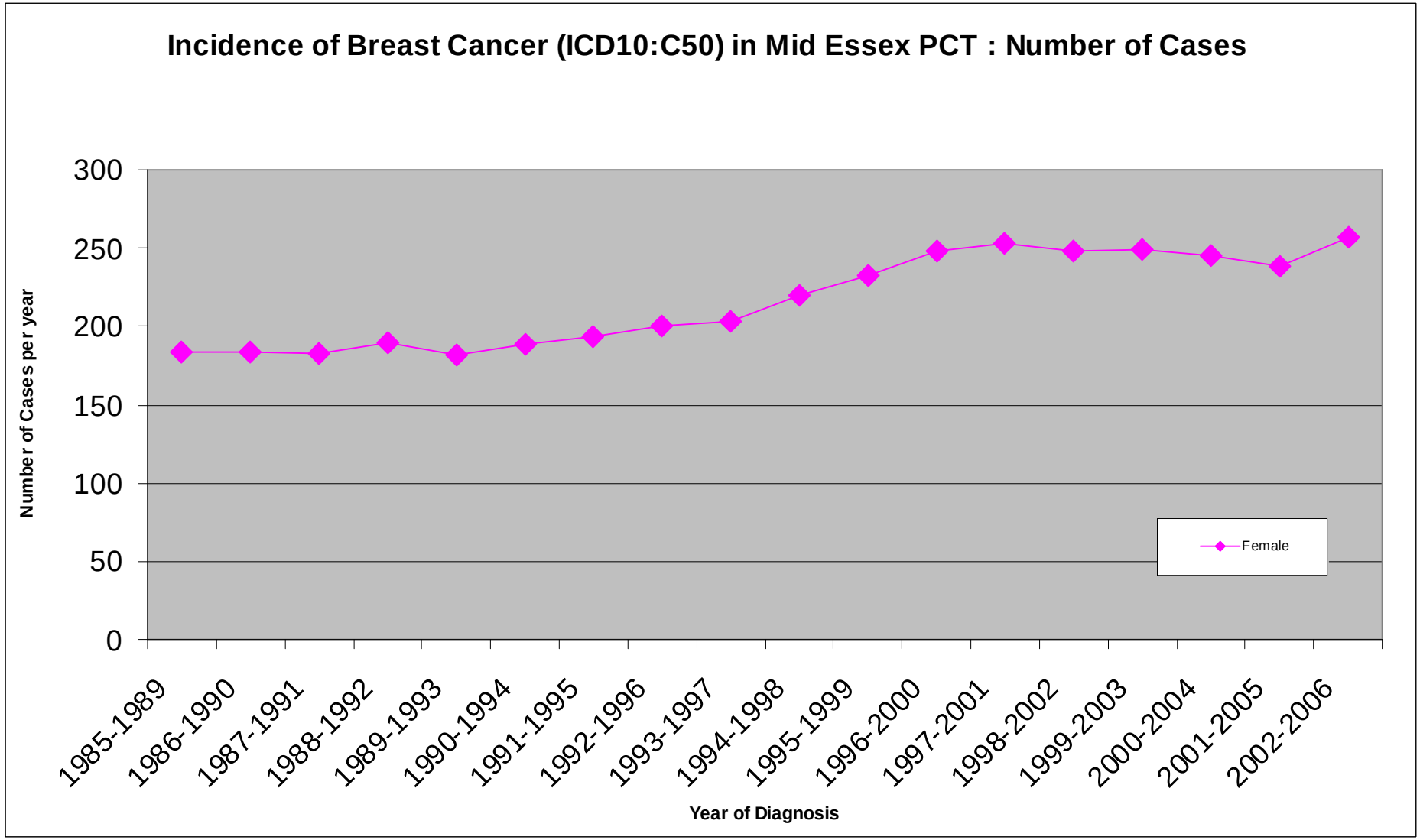
Incidence of Breast Cancer (ICD10:C50) in Mid Essex PCT : Number of Cases
Number of Cases per year
300
250
200
150
100
50
0
1985-1989
1986-1990
1987-1991
1988-1992
1989-1993
1990-1994
1991-1995
1992-1996
1993-1997
1994-1998
1995-1999
1996-2000
1997-2001
1998-2002
1999-2003
2000-2004
2001-2005
2002-2006
Year of Diagnosis
Female

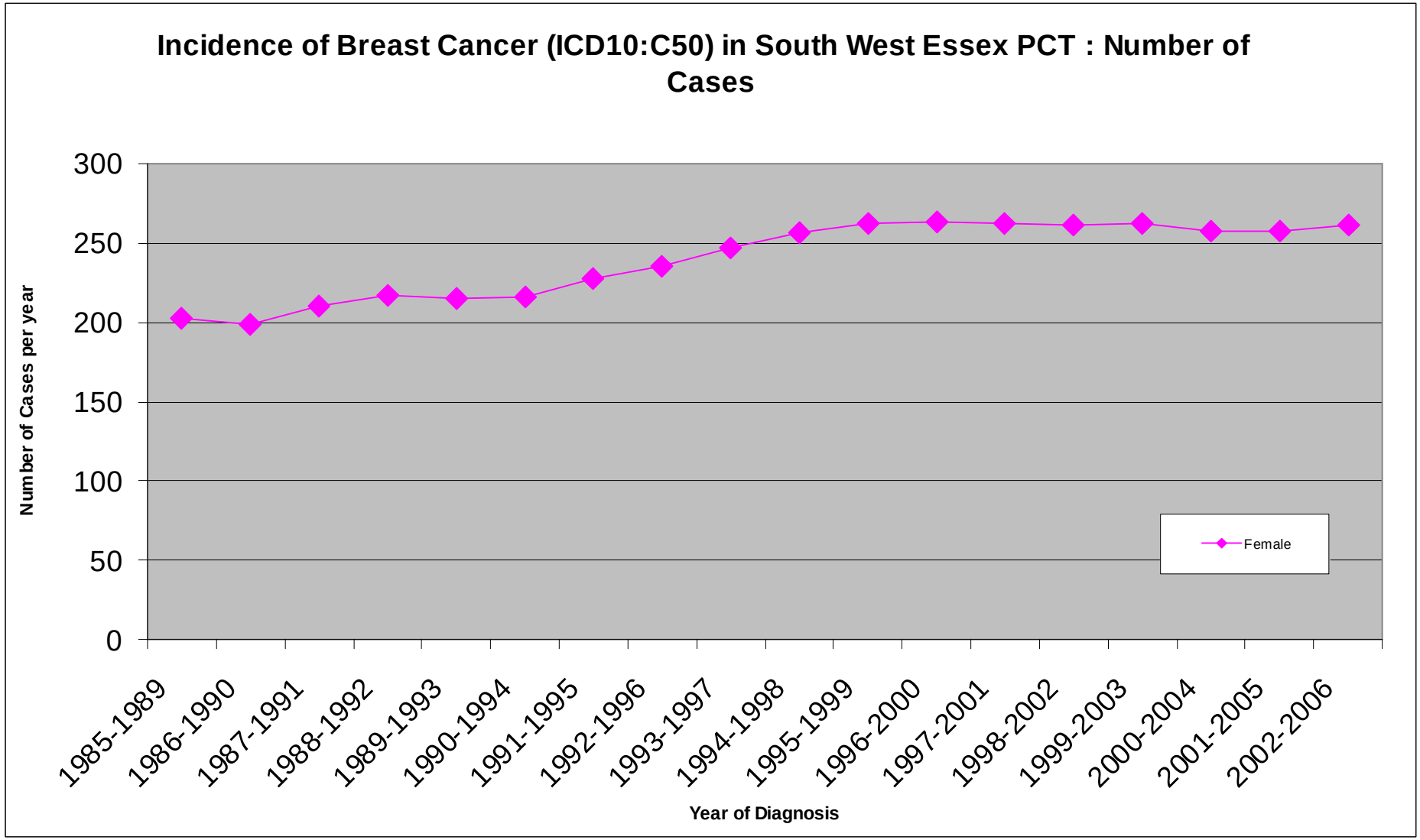
Incidence of Breast Cancer (ICD10:C50) in South West Essex PCT : Number of Cases
Number of Cases per year
300
250
200
150
100
50
0
1985-1989
1986-1990
1987-1991
1988-1992
1989-1993
1990-1994
1991-1995
1992-1996
1993-1997
1994-1998
1995-1999
1996-2000
1997-2001
1998-2002
1999-2003
2000-2004
2001-2005
2002-2006
Year of Diagnosis
Female